## Student Outreach/ Experiential Information

#### **Award Winning Student Outreach**

Operation Heart **Operation Diabetes** Operation Women's Health Operation Mental Health Operation Substance Use Disorders

12,775

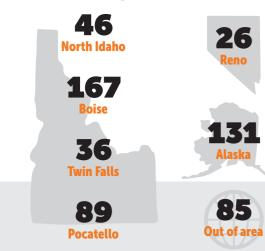
People immunized, screened, and educated per year

157,520+

**Preceptor hours** 

Over the Counter Medication Safety Operation Immunization Overall Award Student Food drive

#### **Preceptor locations**



20 not linked to any zone

#### Volunteer hours

30 service hours per student total 10 per academic year P1-P3x 87 P1,	83 P2 and 82 P3 (246)	Totals over the year 2520
Elective IPPE	students	
40 hours/year	x 82 P3	3,280
<i>Institutional IPPE</i> 120 hours	x 82 P3	9,840
<i>IPPE Community</i> 120 hours	x 83 P2	9,960
<i>APPE Patient Experience</i> 1680 hours in P4 year	x 81 P4 <b>TOTAL</b>	136,080 <b>161,680</b>



Alumni/Donor Information

\$463,122 **Charitable contributions** 

from alumni

\$295,175

**Charitable contributions** from other donors

New endowments and scholarships

Alumni are in all 50 states and 11 countries



Education Driven \$653,300

Total \$758,300 Donations

From 226 donors!

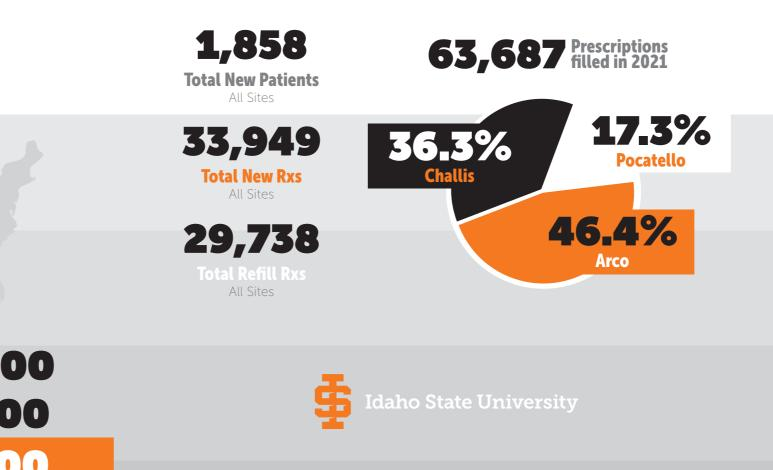
## Grants/Research Information





# Bengal Pharmacy

Bengal Pharmacy was acquired in January 2021 and current work is being done for structural stabilization of the organization.




## Annual Report 2021



isu.edu/pharmacy



## Student Information



#### Doctor of Pharmacy

\$500,00+ in scholarships awarded

**19–49** Age range

Average GPA

3.34 Prepharmacy

3.35 Overall

86% **NAPLEX** pass rate Class of 2021 preliminary data (85% national)

**Student to** 5: professor ratio 

Males 32/26

Earned the 2021

Operation Immunization **Region 7 Award** 

55%

Job placement rate at graduation

**Program satisfaction** 

of 2021 graduates would choose ISU if starting the program again



	<b>Pharm</b> progra	
Applicants	150	
Matriculated students	58	
Idaho resident students	37	
Alaska resident students	7	
Out-of-state/country students	14	







Master of Science in Clinical Psychopharmacology



\$10,000 in scholarships awarded toward graduate assistantships



**3.74** Average GPA

## Biomedical and Pharmaceutical Sciences

\$134,211

in scholarships awarded toward graduate tuition

\$228,942

in scholarships awarded toward graduate assistantships



100%

Job placement rate



Student to professor ratio

Male to female ratio





**Student to** professor ratio

